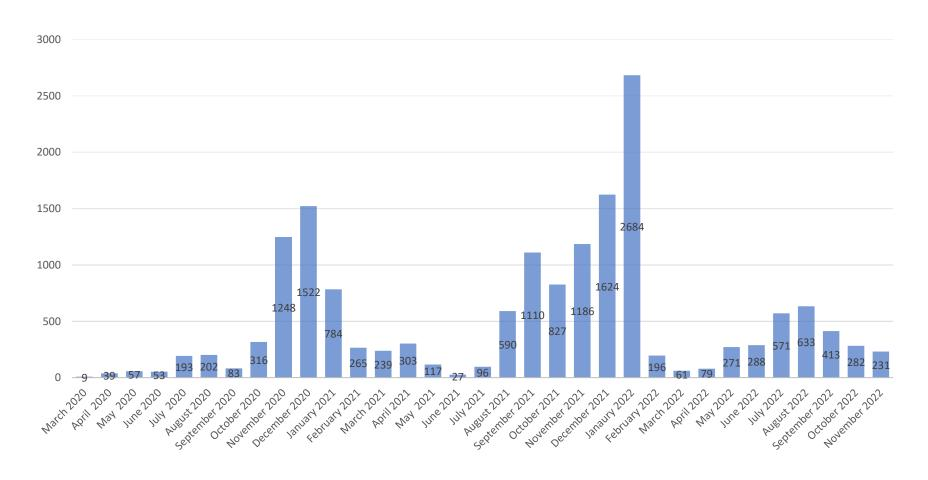
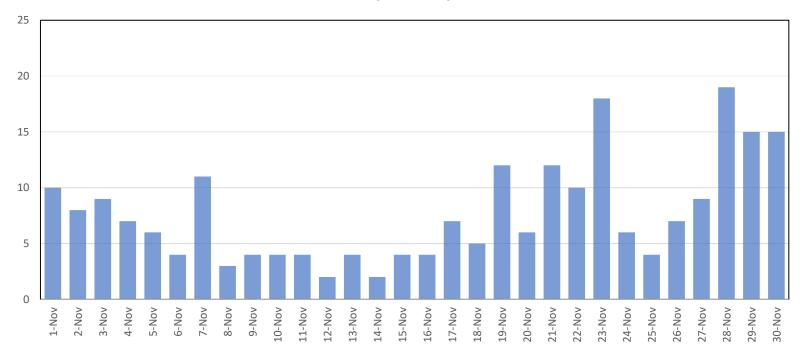
NUMBER OF COVID-19 CASES BY MONTH OF ONSET IN SANDUSKY COUNTY, OHIO; MARCH 2020 - NOVEMBER 2022





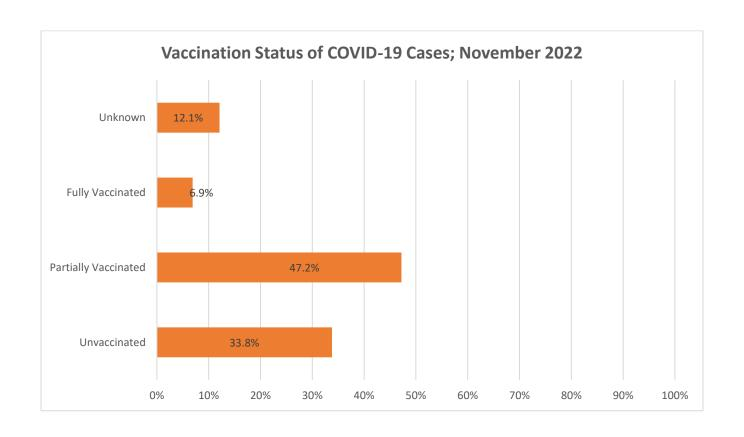
NUMBER OF COVID-19 CASES BY DAY OF ONSET IN SANDUSKY COUNTY, OHIO; NOVEMBER 2022





Total New Cases	Fully Vaccinated Cases	Partially Vaccinated Cases	Unvaccinated	Unknown	
231	16	109	78	28	

(Fully vaccinated = received a primary series AND all recommended boosters according to age)





Total New Hospitalizations	Hospitalized (Fully Vaccinated)	Hospitalized (Partially Vaccinated)	Hospitalized (Unvaccinated)	Total New Deaths	Deaths (Fully Vaccinated)	Deaths (Partially Vaccinated)	Deaths (Unvaccinated)
6	0	4	2	1	0	1	0
Median Age: 70.5		Median Age: 70.5	Median Age: 40.5	Age Group: 60-69			

COVID-19 CASES BY AGE GROUP SANDUSKY COUNTY, OHIO; NOVEMBER 2022

