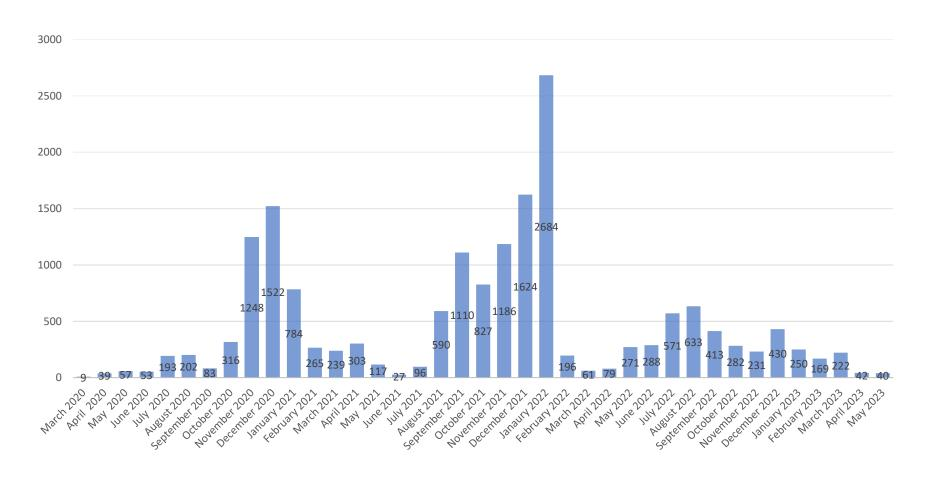
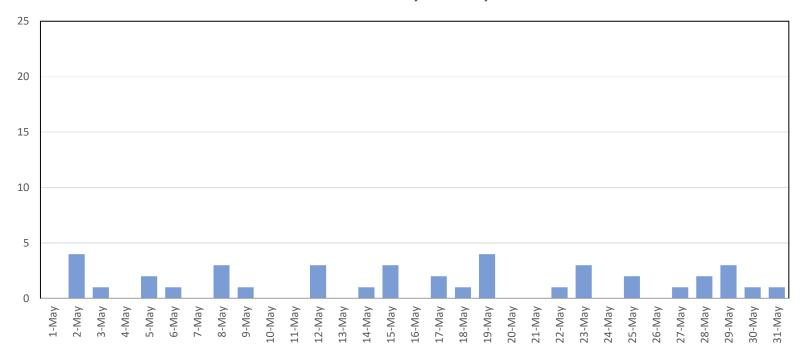
NUMBER OF COVID-19 CASES BY MONTH OF ONSET IN SANDUSKY COUNTY, OHIO; MARCH 2020 - MAY 2023





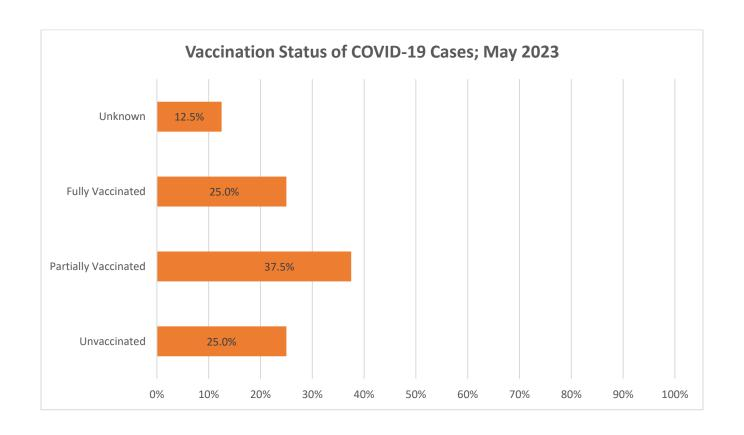
NUMBER OF COVID-19 CASES BY DAY OF ONSET IN SANDUSKY COUNTY, OHIO; MAY 2023





Total New Cases	Fully Vaccinated Cases	Partially Vaccinated Cases	Unvaccinated	Unknown	
40	10	15	10	5	

(Fully vaccinated = received a primary series AND all recommended boosters according to age)





Total Nev Hospitalizati	Hospitalized (Fully Vaccinated)	Hospitalized (Partially Vaccinated)	Hospitalized (Unvaccinated)	Total New Deaths	Deaths (Fully Vaccinated)	Deaths (Partially Vaccinated)	Deaths (Unvaccinated)
0	0	0	0	0	0	0	0

COVID-19 CASES BY AGE GROUP SANDUSKY COUNTY, OHIO; MAY 2023

