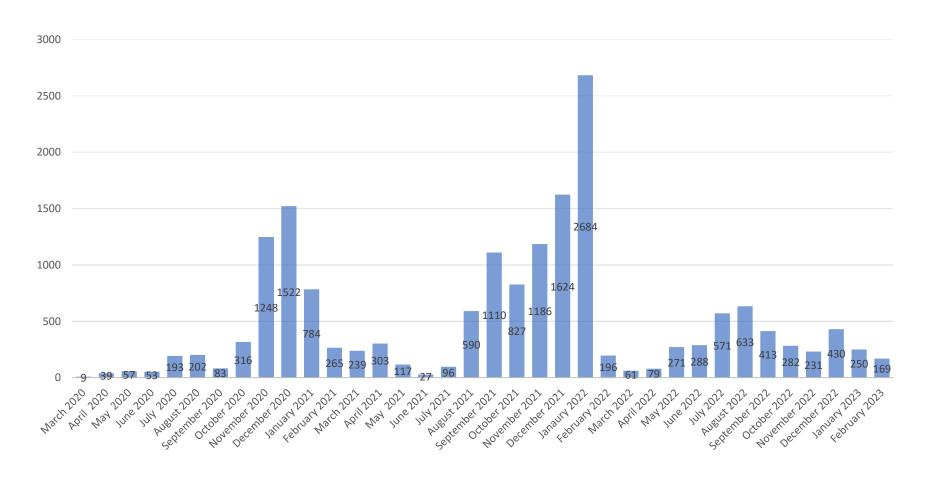
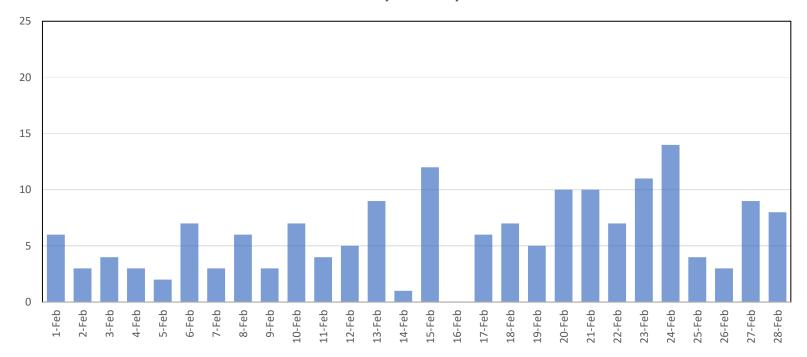
## NUMBER OF COVID-19 CASES BY MONTH OF ONSET IN SANDUSKY COUNTY, OHIO; MARCH 2020 - FEBRUARY 2023





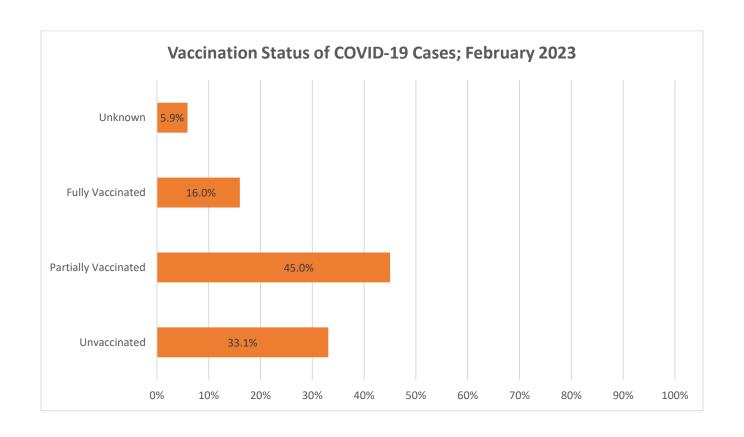
## NUMBER OF COVID-19 CASES BY DAY OF ONSET IN SANDUSKY COUNTY, OHIO; FEBRUARY 2023





Total New Cases	Fully Vaccinated Cases	Partially Vaccinated Cases	Unvaccinated	Unknown	
169	27	76	56	10	

(Fully vaccinated = received a primary series AND all recommended boosters according to age)





Total New Hospitalizations	Hospitalized (Fully Vaccinated)	Hospitalized (Partially Vaccinated)	Hospitalized (Unvaccinated)	Total New Deaths	Deaths (Fully Vaccinated)	Deaths (Partially Vaccinated)	Deaths (Unvaccinated)
2	0	2	0	0	0	0	0
Median Age: 59.5		Median Age: 59.5					

## COVID-19 CASES BY AGE GROUP SANDUSKY COUNTY, OHIO; FEBRUARY 2023

