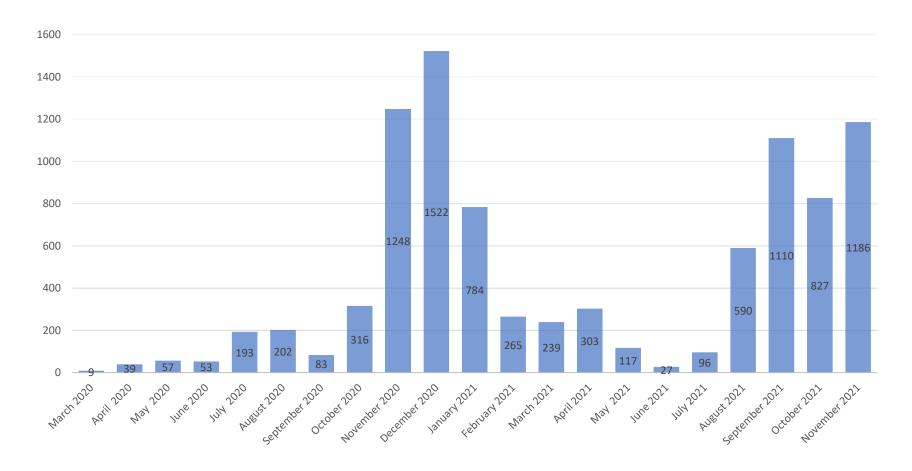
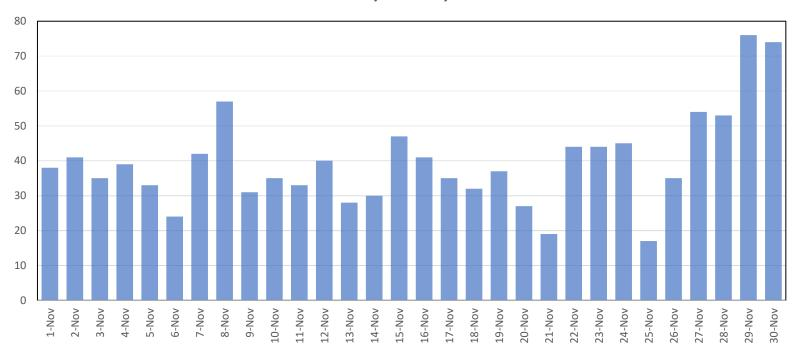
## NUMBER OF COVID-19 CASES BY MONTH OF ONSET IN SANDUSKY COUNTY, OHIO; MARCH 2020 - NOVEMBER 2021





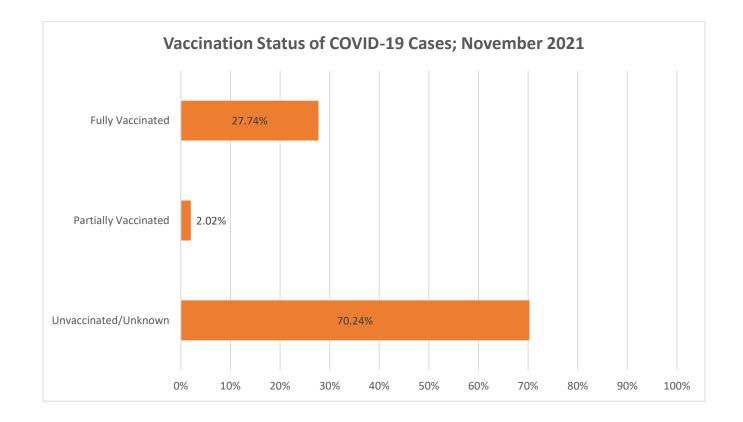
12/15/2021



## NUMBER OF COVID-19 CASES BY DAY OF ONSET IN SANDUSKY COUNTY, OHIO; NOVEMBER 2021



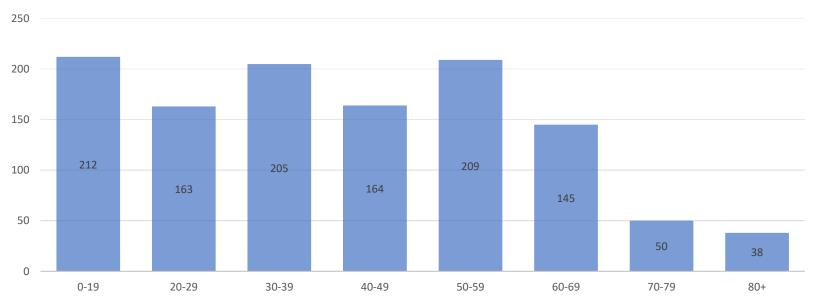
Total New Cases	Fully Vaccinated Cases	Partially Vaccinated Cases	Unvaccinated or Unknown	
1186	329	24	833	





Total New	Hospitalized	Hospitalized	Total New	Deaths	Deaths
Hospitalizations	(Fully Vaccinated)	(Unvaccinated)	Deaths	(Fully Vaccinated)	(Unvaccinated)
73	15	58	15	7	8

COVID-19 CASES BY AGE GROUP SANDUSKY COUNTY, OHIO; NOVEMBER 2021





## COVID-19 CASES BY SEX SANDUSKY COUNTY, OHIO; NOVEMBER 2021





12/15/2021