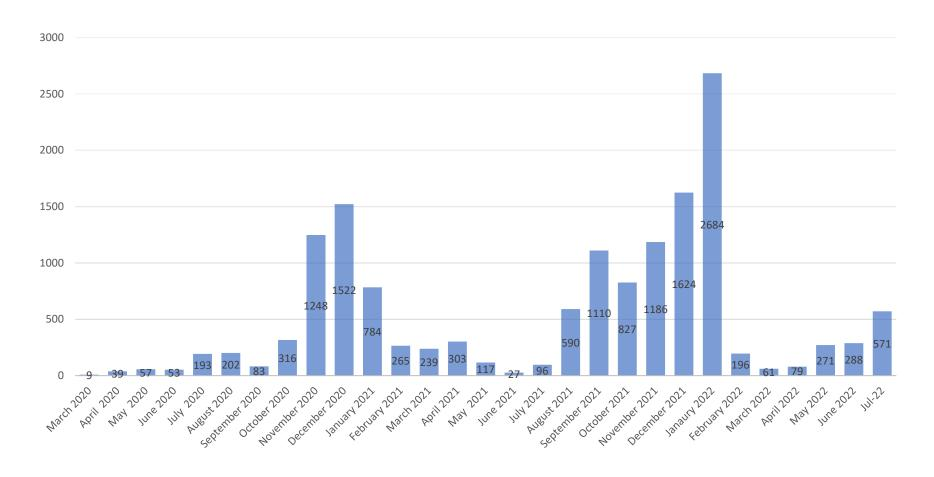
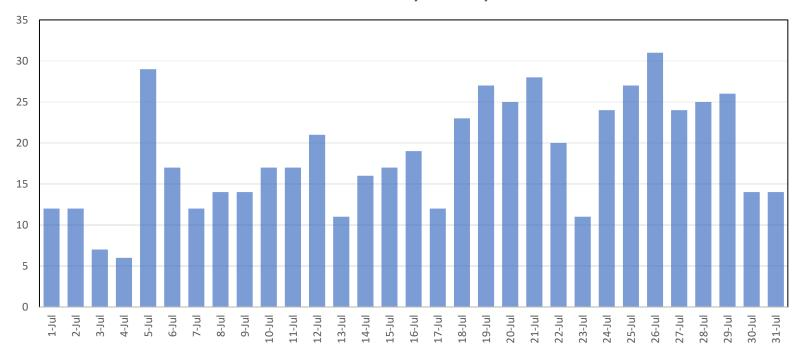
## NUMBER OF COVID-19 CASES BY MONTH OF ONSET IN SANDUSKY COUNTY, OHIO; MARCH 2020 - JULY 2022





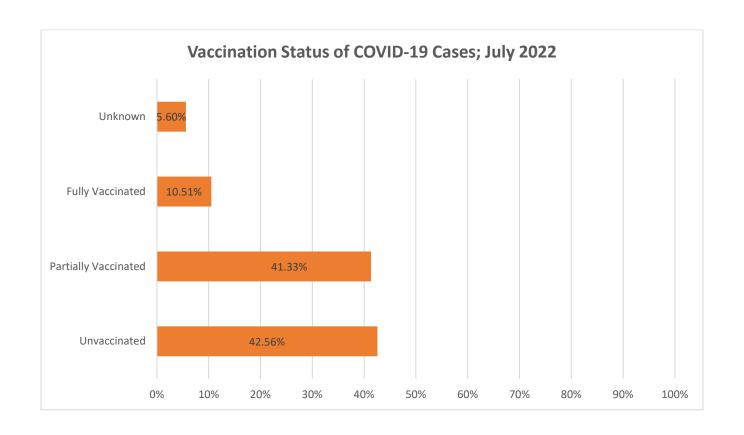
## NUMBER OF COVID-19 CASES BY DAY OF ONSET IN SANDUSKY COUNTY, OHIO; JULY 2022





Total New Cases	Fully Vaccinated Cases	Partially Vaccinated Cases	Unvaccinated	Unknown	
571	60	236	243	32	

(Fully vaccinated = received a primary series AND all recommended boosters according to age)





Total New Hospitalizations	Hospitalized (Fully Vaccinated)	Hospitalized (Partially vaccinated)	Hospitalized (Unvaccinated)	Total New Deaths	Deaths (Fully Vaccinated)	Deaths (Partially vaccinated)
9	1	5	3	1	0	1
Median Age: 66	Age: 74	Median Age: 70.5	Median Age: 57	Age: 97		

## COVID-19 CASES BY AGE GROUP SANDUSKY COUNTY, OHIO; JUNE 2022

